

MP310U Mixer Amplifier with USB & Tuner



Features

- \triangleright 100V & 4-16 Ω , rated power 120W
- Support USB / SD / FM radio, with built-in chime
- ➤ 4 MIC inputs, Mic 1 with priority and muting fun
- > 3 AUX line input & 1 AUX line output for power extension
- Each AUX & Mic input with individual volume

Description

This mixing amplifier is rated at 120W. 100V and 4-16 Ω speaker output are provided. There are 3 unbalanced microphones inputs and 3 aux inputs. Bass and treble controls and master volume control are provided. This amplifier can be applied to different occasions, such as supermarket, classroom, etc. Extensive protection from short-circuit, overload and high temp is ensured. Automatic cooling system ensures the extreme quite sound system.

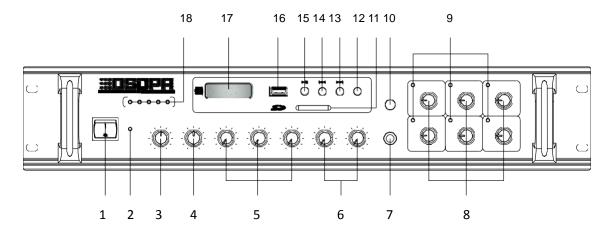


Specification

Model	MP-310U
Rated Output	120W
Output Regulation	Less than 3dB, from off-load to full load
Input sensitivity	MIC: 3.0mV(±0.5mV)
	LINE: 300mV(±50mV)
Frequency Response	80Hz-16kHz (±3dB)
Distortion	Less than 1% (at 1kHz, 1/3 rated output voltage)
Ratio of	MIC: more than 71dB
Signal to Noise	LINE: more than 85dB
Tone	Bass: ±10dB (at 100Hz)
	Treble: ±10dB (at 10kHz)
Protection	DC voltage; overload; short-circuit.
Mute	Input signals from MIC 1 override other input signals
Power	AC 220-240V/50-60Hz
Requirements	
Power	250W
Consumption	
Outer Packing Size(mm)	(L×W×H)520×430×195
Unit Size (mm)	(L×W×H)418×355×88
Gross Weight	13.5kg
Net Weight	11.5kg



FRONT PANEL



- 1. Power Switch
- 2. LED Power Indicator
- 3. Bass Adjustment Button
- 4. Treble Adjustment Button
- 5. Line Input Volume Adjustment Button
- 6. MIC Input Volume Adjustment Button
- 7. MIC 1 Priority Input Jack
- 8. Zone Volume Adjustment Button (1-6)
- 9. Zone Level Indicator
- 10. Chime Button

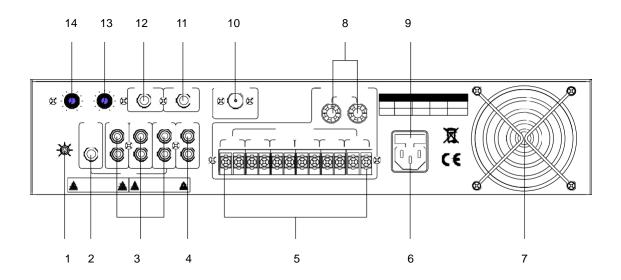
- 11. MP3 SD Jack
- 12. MP3/tuner select key
- 13. MP3/tuner status operation key
- 14. MP3/tuner status operation key
- 15. MP3/tuner status operation key
- 16. MP3 USB Jack
- 17. MP3/tuner status display
- 18. Five-unit LED Level Meter

Note:

When all five units of the LED level meter remain lit, it indicates that the sound is distorted. In such case, adjusting each volume adjustment button until LED unit 4 (+8dB) and LED unit 5 (+10dB) flash.



REAR PANEL

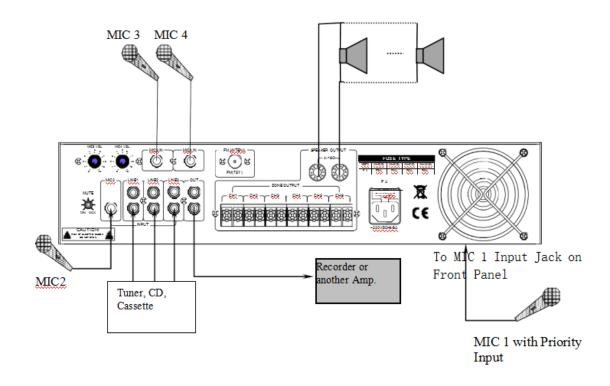


- 1 Mute control Button
- 2 MIC 2 Input Jack
- 3 Line Input Jack 1, 2, 3
- 5 6-zone Output
- 6 AC Power Source Insert
- 7 Fan Exhaust Window
- 11 MIC4 Input Jack
- 12 MIC3 Input Jack
- 14 MIC3 Input Volume Button

- 4 AUX Output Jack
- (Link with another amplifier or recording equipment)
- 8 Speaker Output Terminal
- 9 AC Power Fuse
- 10 FM antenna Jack
- 13 MIC4 Input Volume Button



CONNECTIONS (without single-zone outputs)



CONNECTIONS (without multi-zone outputs)

